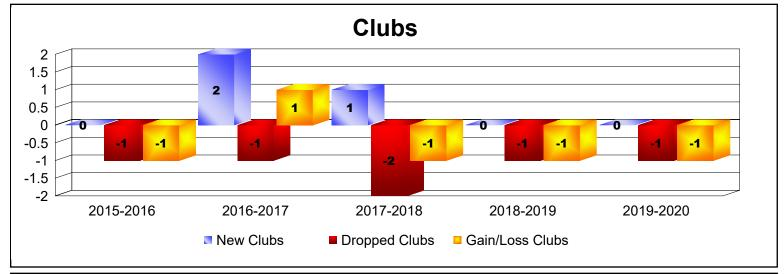
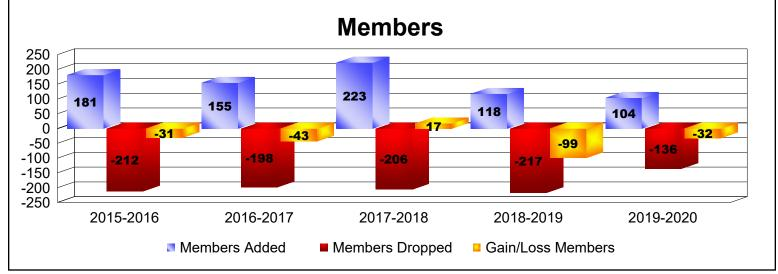
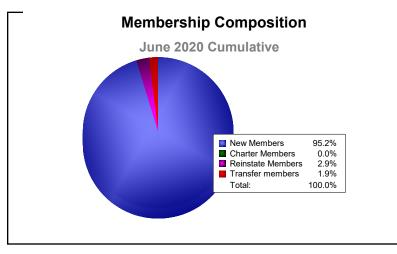
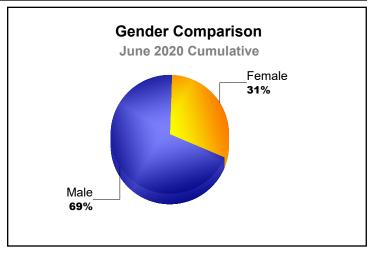
District 4 A3 As of June 2020 Cumulative

Year	New Clubs	Dropped Clubs	Gain/ Loss Clubs	New Members	Charter Members	Reinstate Members	Transfer Members	Total Member Added	Total Members Dropped	Gain/ Loss Members
2015-2016	0	-1	-1	161	1	12	7	181	-212	-31
2016-2017	2	-1	1	96	43	7	9	155	-198	-43
2017-2018	1	-2	-1	171	25	14	13	223	-206	17
2018-2019	0	-1	-1	101	1	6	10	118	-217	-99
2019-2020	0	-1	-1	99	0	3	2	104	-136	-32
Average	1	-1	-1	126	14	8	8	156	-194	-38









MBR0065 Page 1 of 1 7/7/2020 3:39:11AM